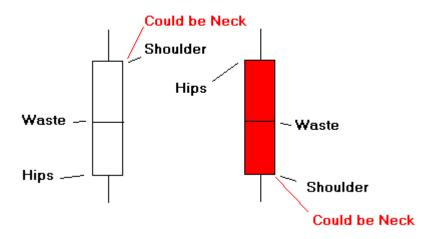
Murrey Math Trading Rules:

1. What was the total range of today's Trading action?

Today's High – Today's Low

If close is Higher than the open then a **Positive** Trading range.

If close is Lower than the open then a **Negative** Trading range.



"Waist" = the open - the close / 2

"Waist" = Price Momentum Reversal Pivot Point - memorize for one day

"Neck" = Price Momentum Reversal Pivot Point - If the following occurs -

The difference between one Murrey Math Line i.e. MM 2/8 and the next Murrey Math line i.e. MM 3/8 is a Murrey Math interval.

A candlestick has a **NECK** if the open and the close (**candle body**) span more than **one interval in one day**.

The **Neck** of the **candlestick** is ALWAYS the **CLOSE** and is not related to the previous days trading action in any way.

A **Neck-candlestick** may be **separated** from the previous candlestick by a **gap** in either direction.

If your stock or index has already run up past the targets set by **Rule 3 & 5** and a **gap**

occurs that **terminates** on a **MM line**, the odds are very, very high that this is an **exhaustion gap** and the market will **reverse**. You must trade the neck.

2. Today's Volume versus Yesterday's Volume?

If the difference is more than 25 % at any **low** or **high** range this could signal direction reversal

3. How far has this market run (up or down) currently in 1/8ths: (Horizontal Lines)

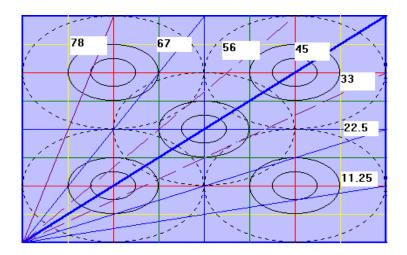
If the **days trading** has moved into the next 1/8th at least 1/2 of the way or more then it is **considered** to have **traveled all the way** thru to the next 1/8th, if not then it is considered to have only gone to the 1/8th it has just crossed.

% Chance of a Reverse		% Chance of a Reverse		
Run up:	Reverse	Run down:	Reverse	
1/8th	50%	2/8th	50%	
2/8th	75%	4/8th	75%	
3/8th	87.5%	$6/8^{\text{th}}$	93.75%	
5/8th	93.75%	$8/8^{th}$	96%	
7/8th	96%	10/8ths	97.5%	
9/8ths	97.5%	12/8ths	98%	
11/8ths	98%			

4. Is this market reversing off a **MMSLine**? (Speed Angle)

Markets reverse fastest off: 33, 45, or 78 degree angled speed Lines.

Speed Angles are



5. Where does this market enter the Trading Frame?

Where any market comes into the trading frame determines how much it will in 1/8ths make from a reversal up or down !

Profit Potential for markets reversing and moving up off last Low:

Profit Potential for markets reversing and moving up off last High:

Point at which it entered Trading Frame	Amount of possible movement in 1/8ths	Point at which it entered Trading Frame	Amount of possible movement in 1/8ths
+ 2/8ths	May go either way wait for reverse(rare)	+ 2/8ths	= 9,10,11 Upside Potential
+ 1/8ths	= 1,	+ 1/8ths	= 8,9,10
Top 8/8ths	= 1,2	Top 8/8ths	= 7,8,9
7/8ths	= 1,2,3	7/8ths	= 6,7,8
6/8ths	= 2,3,4	6/8ths	= 5,6,7
5/8ths	= 2,3,4	5/8ths	= 4,5,6
4/8ths	= 3,4,5	4/8ths	= 3,4,5

3/8ths	= 4,5,6	3/8ths	= 2,3,4
2/8ths	= 5,6,7	2/8ths	= 2,3,4
1/8ths	= 6,7,8	1/8ths	= 1,2,3
Zero/8ths	= 7,8,9	Zero/8ths	= 1,2
- 1/8ths	= 8,9,10	- 1/8ths	= 1
- 2/8ths	= 9,10,11 Upside Potential	- 2/8ths	= May go either way wait for reverse(rare)

Any market that goes to +2/8ths or -2/8ths must hold at this price for four days in a row or move past these MMTLines by an additional 30 cents to move to a new trading octive.

Measure the Range of the last run, at 37.5%, 50%, or 62.5% of the new run expect either resistance or the market wanting to stall-out and stop against these ratios especially if they also match up on MMTLine! (MMTLines are more predictable).

MMTL (H)	Market condition
+ 2/8ths	= This market is too high and needs monitoring closely.
+ 1/8ths	= OverBought (Too high on enthusiasm)
Top 8/8ths	= Upper end of the Octave (wants to stay in here)
7/8ths	= Weak Fast Reverse Line
6/8ths	= Pivot Reverse Line
5/8ths	= Upper Trading Range (Comfortable trading in here)
4/8ths	= 50% = hardest to break thru (up or down) the 1st Time
3/8ths	= Lower Trading Range (Comfortable trading in here)
2/8ths	= Pivot Reverse Line
1/8ths	= Weak Fast Reverse Line
Zero/8ths	= Lower End of Octave (wants to stay in here)

- 1/8ths	= Oversold (Too Low on enthusiasm)

- 2/8ths = This market is too Low and needs monitoring closely.

All markets will want to trade inside its **Trading Range 3/8ths to 5/8ths 43.75%** of the **time**. If the market goes up too far and moves up past its $\pm 2/8$ ths, (above 8/8ths) then the software will set it to the **next Octave** to the next higher set of numbers.

But, if a **market** gets above 45° angle and above 8/8ths line and can't breakout into the next Octave, it will come back down inside its **Trading Range** and try and **balance out** the advance over time.

The **normal speed angle** of an **up** market through a square of 32 or 64 is a 22.5° through the trading frame. **Indexes** are the exception and want to run up 45° 's.

We should expect markets to run up along a **11.25** degree angled line in Trading Frames of **16**.

If any market comes into its trading frame at a **rate of speed greater than 22.5**° of angle, it is said to be **moving up too fast** and it will have to come back down or **explode** into the next **higher trading octave**.

The **reverse** is not always true of **falling markets**: bad markets will not always come **back** up **more than +1/8th or +2/8ths** off their **lows** the **1st time they reverse** after **falling more than 5/8ths** off its **highs**.

Horizontal MMTLine:

We are looking to trade a market Long when it is reversing off its:

Α	Best odds potential	=	1/8ths MMTLine
B	2nd Best odds potential	=	0/8ths or 2/8ths MMTLines
С	3rd Best odds potential	=	-1/8ths MMTLine
D	4th Best odds potential	=	-2/8ths MMTLine

We are looking to trade a market Short when it is reversing off its:

A	Best odds potential	=	7/8ths MMTLine
B	2nd Best odds potential	=	8/8ths or 6/8ths MMTLines

С	3rd Best odds potential	=	+1/8ths MMTLine
D	4th Best odds potential	=	+2/8ths MMTLine

Whip-Lash trading occurs most often when a trader wants to enter trades when a market is trading inside its **Trading Range 3/8ths and 5/8ths**.

Expect only **1/8th or 2/8th profits** reversal of the **above range until** it **finally rises above or below** by more than **2/8ths**.

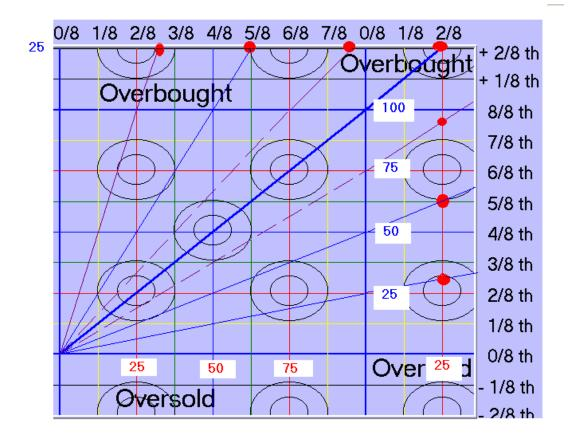
6. Is this market running up or down along a parallel momentum line?

All **Momentum Lines** are **longer term trend lines** set up as price appreciation or falling prices along **45° angled** lines started on either:

- A. **Lower Left Hand Corner** to upper right hand corner.
- B. **Upper Left Hand Corner** to lower right hand corner.

We should expect **any market** that starts **moving along** any of these **parallel lines** to memorize these lines and to **step up**, or **step down**, or reverse against **90° angles**, off the initial **parallel price movement**.

The initial **Parallel price movement** is the **low** or **high** that was **made** just before entering the present **Harmonic Trading Frame**. To be ahead of the game you need to **know** where these **parallel lines** are into the future set to **25**, **50**, **75**, **or 100 %**, into the next trading frame.



We **should not expect** however this same **parallel trading action** to last much past **three reverses** off the **same set of lines**.

We usually trade parallel lines set off:

- **0/8ths**, greater support,
- **2/8ths**,
- **4/8ths**, greatest resistance or support,
- **6/8ths**,
- **8/8ths**, greater resistance.

We usually don't use the angled lines: 1/8ths, 3/8ths, 5/8ths, 7/8ths, but when we do we shall get faster reverses, which are minor 50% reversal signals.

There are two other angled parallel price momentum lines, which are very rare and are therefore not in the software.

- 1) **22.5° angled lines**, too slow, and
- 2) **56.25° angled lines** are **too steep** and won't repeat **more than once**.
- 7. Where is the **price in relation** to the **Circles of Conflict**?
- A Is it rolling over it,
- B Is it **curling under it**,
- C Will it **move inside it**,

The **Circles of Conflict** are **electrical** and will change **polarization** at its own will, so trying to figure it out is only as simple as going with the **direction it reverses** off its center **horizontal MMTLines** (+ or - baby 1/8ths).

- 8. Which Trading Frame Line is it reversing off:
- A MMTLine (Horizontal Price),
- B MMSLine (Speed Line) every 11.25 degrees,
- C MMTLine (Time),
- D MMMLine (Momentum),

Please go back to the **Rule 3** and ask yourself **how far** this market has **run up** or **down** and then look at **which line** it **reverses** on (**A**, **B**, **C**, **or D**) to see **how fast** or **slow** it will **reverse**.

9 Look at the 3 Time Trading Frames: 64 days, 32 days, or 16 days.

Which **Time Frame** lets you set your **Trading Frame** to include the **last trading** range of **high - low** as it fits inside the **smallest 8/8ths**.

10. Setting our Murrey Math Trading Lines:

А	zero to 100:	1/8th = 12.50 = 1.5625	= .1953125
В	250 to 1,000:	1/8th = 125. = 15.25	= 1.953125
С	2,500 to 10,000:	1/8th = 1250 = 156.25	= 19.53125
D	25,000 to 100,000	$1/8^{\text{th}} = 12,500 = 1562.50$	= 195.32

Special Situations:

A Gap over - this is where a market price gaps over a MMTLine (horizontal), which would signal that this market ignored the MMTLine, so we must expect it to run toward the next MMTLine, but count how far any run has run to predict its continuation or reversal in direction.

B Drive-through - is a term that describes any **market** that **pushes through** any **MMTLine** on an **intra-day trading basis**. If it drives **through more than 40 cents** past (or 2/8ths plus 2 cents) the MMTLine, it should move on toward the next MMTLine.

C S - Move is an intra-day move where a market forms an S laid on its side and it undulates either:

- 1 on a **MMTLine**, or
- 2 just **below a MMTLine**, or
- 3 it moves on either side of a major MMTLine, which could form a double S before it breaks out in its own mind's direction.

D When a market moves sideways and closes 4 out of 7 days above a certain price then it has earned the **right** to be at or above that **mark** and will almost certainly move above that mark. The only exception to this is if it has **tried three times** and **failed** to get above a **certain price**.